

Index Insights | Sustainable Investment – Investment Solutions

Canada Ex Fossil Fuels Bond Index Series

Providing investors with tools to calibrate fossil fuels exposure in their portfolios

August 2022

FTSE RUSSELL An LSEG Business

AUTHORS

Alan Meng

Sustainable Fixed Income Lead, Sustainable Investment Research +44 0 747 140 7635 alan.meng@lseg.com

Lee Clements

Head of Sustainable Investment Solutions, Sustainable Investment Research +44 0 207 797 3812 lee.clements@lseg.com

Marina Mets

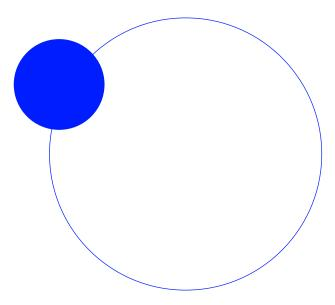
Head of Americas, Fixed Income & Multi-Asset Index Product +1 (416) 508 8152 marina.mets@lseg.com

James Lin Manager, Fixed Income & Multi-Asset Index Product +1 (416) 735 8231 james.lin@lseg.com

Overview

As investors increasingly look to address carbon-related risks in their portfolios, it is critical that they have access to the right tools. Specifically, there are several ways investors can manage fossil fuels exposure in their portfolios, which includes explicit divestment, tilting, optimization and shifting assets towards companies that are developing greener solutions.

This paper introduces the FTSE Canada Ex Fossil Fuels Bond Index Series, which is the first-of-its-kind in the Canadian fixed income market. It is designed to track the performance of constituents of the FTSE Canada Universe Bond Index after the exclusion of companies, whose revenue and/or reserve exposure to fossil fuels exceeds a set threshold. This paper also discusses the opportunities in the Canadian green bond market, where investors can deploy capital to green growth opportunities and achieve impacts.



Contents

Canada's fossil fuels industry and the low carbon transition	4
Managing fossil fuels exposure in investment portfolios	4
Introducing an ex-fossil fuels fixed income index series in Canada	5
Opportunities: reinvesting in Canadian green bonds	9

Canada's fossil fuels industry and the low carbon transition

Fossil fuels are important to Canada's industry and economy, and its abundant oil, natural gas, and coal resources place it among the world's most important fossil fuels producers. The country ranks third on oil reserves (surpassed only by Saudi Arabia and Venezuela) and it is the world's fourth largest crude oil exporter.¹ Currently, its oil and gas industry also presents the country's largest source of emissions, representing 27% of the national total.²

Canada is exposed to both challenges and opportunities in the transition to a low carbon economy, as the financial and regulatory risks facing fossil fuels-dependent sectors of the economy are increasing. According to the International Energy Agency (IEA), a transition to net zero by 2050 could result in a sharp decline in fossil fuels demand, which would fall from almost four-fifths of the total energy supply today to slightly over one-fifth by 2050³, creating risks of write-downs or devaluation of fossil fuels assets.

In line with its international commitments under the Paris Agreement, the Canadian government has implemented a variety of policy initiatives and incentives to cut emissions and reduce the country's reliance on fossil fuels, including carbon taxes and measures to encourage the adoption of low carbon technologies.⁴

In June 2019, the government-appointed Expert Panel on Sustainable Finance laid out recommendations for the most impactful and actionable areas for sustainable finance in Canada. This included identifying opportunities in expanding Canada's green fixed income market and setting a global standard for transition-oriented financing.⁵ It also encouraged Canadian index providers to create indices of domestic green and transition-linked fixed income products to scale investment. The Canadian Standards Association (CSA) has also started to develop a 'Transition Finance Taxonomy' as part of a National Standard of Canada for Transition Finance.

Managing fossil fuels exposure in investment portfolios

Amid growing concerns about climate change and carbon in investor portfolios, many asset owners and asset managers are looking to reduce or calibrate their exposure to fossil fuels and carbon intensive assets and seeking to reorient their investments away from businesses whose products and services contribute to rising GHG emissions.

However, based on various investment beliefs and ethical positions, investors have adopted different strategies. These range from underweighting assets based on their carbon intensity or fossil fuels reserves (so-called tilting approaches), to making exposure to carbon intensive assets contingent transition efforts of companies, for example, by leveraging Transition Pathway Initiative's (TPIs) analysis of how the most carbon exposed/intensive public companies are managing the climate transition.⁶

¹ Government of Canada, <u>Fossil fuels</u>.

² Environment and Climate Change Canada, National Inventory Report: 1990-2020 Greenhouse Gas Sources and Sinks in Canada.

³ IEA, <u>Net Zero by 2050 - A Roadmap for the Global Energy Sector</u>.

⁴ Government of Canada, <u>Crude Oil Industry Overview</u>.

⁵ Expert Panel on Sustainable Finance, Final Report of the Expert Panel on Sustainable Finance: Mobilizing Finance for Sustainable Growth

⁶ FTSE Russell, FTSE TPI Climate Transition Index | FTSE Russell.

Although the most common practice is to exclude securities linked to fossil fuels from investment portfolios (sometimes referred to as 'divestment'), there is a variety of considerations and practices that may lead to different exclusion approaches (summarised in Exhibit 1). For example, some investors focus their exclusions relatively narrowly on companies that produce the most carbon-intensive fossil fuels (such as coal or tar sands). In contrast, others apply fossil fuels exclusions much more broadly (e.g., including conventional oil and gas production) or may even include value chains such as dedicated transport infrastructure (such as pipelines), oilfield services companies or refineries. Similarly, some investors apply exclusions based on *any* exposure, while others may prefer to apply a materiality threshold (e.g., by defining a minimum revenue exposure to an excluded activity before excluding a security).

Exhibit 1. Different types of fossil fuels exclusions

		Approaches			
		BAU	Partial	Full	
Considerations	Type of fossil fuels	No exclusions	Some, but not all types of fossil fuels (e.g., only coal & tar sands)	All types of fossil fuels, including, but not limited to, thermal coal, petroleum, natural gas, oil shales, tar sands, etc.	
	Industry value chain	No exclusions	Some parts of the value chain (e.g., only exploration & production)	The full value chain, including the exploration, production, transportation and utilisation of fossil fuels	
	Asset classes	No exclusions	Select asset classes (e.g., only applied to equities)	All types of asset classes, including, but not limited to, shares, commingled mutual funds containing shares, corporate bonds or other assets classes	
	Exposure	No exclusions	May not exclude parent and/or subsidiaries, or only apply above certain revenue thresholds	Parent and/or subsidiaries of a company that is involved in these activities are also excluded	

When it comes to fixed income, there are additional considerations for investors in identifying the links between a bond-issuing vehicle and its parent corporates, mapping entities within corporate issuer trees and finding a sustainability dataset that is best fitted to the universe of securities, enabling granularity, stability and comprehensiveness.

Introducing an ex-fossil fuels fixed income index series in Canada

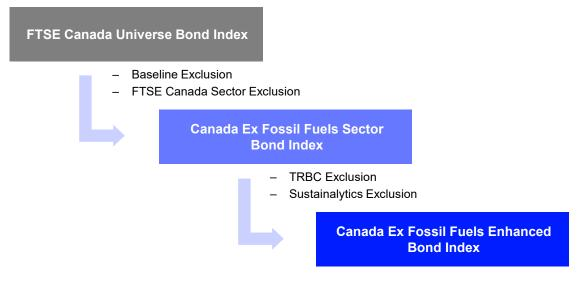
Some investors may determine that investing in specific business activities, conduct or products is unacceptable. However, they may nevertheless want to gain exposure to the broader market or asset class represented by the index. In these cases, investors have the option to exclude the specific instruments linked to these activities from an index.

To support investors' decisions on calibrating exposures to fossil fuels, we have designed the FTSE Canada Ex Fossil Fuels Bond Index Series, which introduces threshold-based approaches in phases (including FTSE Canada Universe Ex Fossil Fuels Sector Bond Index and FTSE Canada Universe Ex Fossil Fuels Enhanced Bond Index) to identify and screen issuers.

We started from the premise that there is no single right way to approach the fossil fuels exclusion challenge in fixed income. By introducing layered approaches, the index series brings greater consistency across fixed income and provides investors with a choice of tools to calibrate exposure in their portfolios.⁷ The Canada Ex Fossil Fuels Enhanced Bond Index serves as a comprehensive solution which not only removes fossil fuels exposure across different sector classification systems, but also along value chains. Along the journey of layered approaches, strategies aimed at different levels of exclusion are also available. For example, the Canada Ex Fossil Fuels Sector Bond Index serves as the starting point of the journey, intending to facilitate investors to move away from issuers and bonds with the highest exposure to fossil fuels and the highest transition risks.

⁷ Methodology: FTSE Canada Ex Fossil Fuels Bond Index Series Ground Rules.pdf (ftserussell.com).

Exhibit 2. Phases of exclusions in the FTSE Canada Ex Fossil Fuels Bond Index Series



Canada Ex Fossil Fuels Sector Bond Index

The goal of this phase is not to remove any type of fossil fuels exposure, but instead to screen out those sectors that are most closely associated with fossil fuel industries. It serves as a starting point of the decarbonisation and transition journey.

FTSE Russell's Baseline Exclusions

In accordance with FTSE Russell's Baseline Exclusions Consultation,⁸ the index additionally excludes companies involved in tobacco production, controversial weapons, thermal coal extraction and those companies violating the United Nations Global Compact (UNGC)⁹ principles through controversial conduct.

Exhibit 3. FTSE Russell's Baseline Exclusions

	Conduct Categories		
Fossil fuels – Thermal coal	Vice products – Tobacco	Weapons – Controversial Weapons	 UNGC controversies Anti-Corruption Environment Human Rights Labour
لسلتا			

⁸ FTSE Russell, <u>Minimum Exclusions for Sustainable Investment Indices</u>.

⁹ The UNGC supports companies wishing to do business responsibly by aligning their strategies and operations with Ten Principles on human rights, labor, environment and anti-corruption. It also takes strategic actions to advance broader societal goals, such as the UN Sustainable Development Goals, with an emphasis on collaboration and innovation.

FTSE Canada Sector Classification Schema Exclusion¹⁰

In addition to the FTSE Russell Baseline Exclusions, issuers in four industry sub-sectors defined by the FTSE Canada Sector Classification schema are excluded due to the most direct exposure to fossil fuels. These include:

- Energy Distribution
- Energy Exploration
- Energy Integrated
- Energy Pipelines

Examples of companies falling into the above sectors include dedicated gas and oil pipelines operators, refinery sites, crude oil and natural gas producers.

In terms of the energy generation, while Canada has an abundance of oil and natural gas, other sources such as hydro power, nuclear power, wind, solar and geothermal energy are also common for electricity generation. This has been reflected in the types of corporates being captured by the Energy – Generation subsector in the FTSE Canada Sector Classification schema. For example, apart from the 'pure play' renewable energy companies that have been included, most of the other electricity generation companies falling into the Energy – Generation classification also tend to use a mix of renewable and conventional energy sources, rather than solely relying on fossil fuels. With the consideration that the Canada Ex Fossil Fuels Sector Bond Index serves as a starting point in the fossil fuels screening journey, issuers in the Energy – Generation are not excluded at this stage.

Canada Ex Fossil Fuels Enhanced Bond Index

The FTSE Canada Ex Fossil Fuels Enhanced Bond Index serves as an enhanced solution to remove fossil fuels exposure across different sector classification systems, as well as along value chains. Specifically, in addition to baseline exclusions and exclusions based on the Canada Sector Classification schema, issuers belonging to fossil fuels-related sectors in The Refinitiv Business Classifications (TRBC), and those that are identified by Sustainalytics as having direct involvement or significant ownership in fossil fuels, are also omitted.

TRBC Exclusion¹¹

Issuers in the following five TRBC sectors that show exposure related to fossil fuels are excluded.

- Industry Group Coal
- Industry Group Oil & Gas
- Industry Group Oil & Gas Refining and Marketing
- Activity Fossil Fuel Electric Utilities
- Activity Fossil Fuel IPPs

¹⁰ See details in Appendix A of <u>FTSE Canada Ex Fossil Fuels Bond Index Series Ground Rules.pdf (ftserussell.com)</u>.

¹¹ The Refinitiv Business Classification (TRBC) is a global, comprehensive, industry classification system owned and operated by LSEG Data & Analytics. See details in Appendix C: Fossil Fuel Exclusions Description of the <u>FTSE Canada Ex Fossil Fuels Bond Index Series Methodology</u>

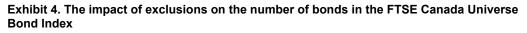
Sustainalytics exclusion¹²

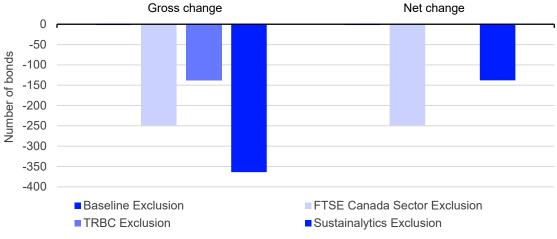
Issuers that have exposure in the following revenue categories are also excluded.

- Oil & Gas
- Oil Sands
- Arctic Oil & Gas Exploration
- Shale Energy
- Thermal Coal

The Sustainalytics exclusion applies to issuers that have direct involvement in the above activities (i.e., have greater than 0% of revenues) and those that have 10% and above ownership of these companies.

Exhibit 4 illustrates the impact of each exclusion step on the number of bonds in the FTSE Canada Universe Bond Index. The columns on the left show the number of bonds excluded by each approach, while the columns on the right show the net change in consecutive steps. For example, although 138 bonds are identified as fossil fuels-related by TRBC (as reflected in the gross change columns), all of them have already been removed by the FTSE Canada Sector exclusion. Therefore, the net impact of TRBC exclusion on the universe is zero. Similarly, based on Sustainalytics data, 364 bonds have exposure to relevant fossil fuel revenue categories, but 226 of which have been excluded by the previous approaches. Exhibit 5 gives more details on the net impact on number of bonds, number of issuers and the market value after each exclusion step.





Data source: FTSE Russell, cut-off date is 31 May 2022.

Exhibit 5. Net change of each exclusion step

	Number of bonds	Number of issuers	Total market value (\$bn)
FTSE Canada Universe Bond Index	1628	347	1857
Baseline Exclusion	-2	-1	-1.4
FTSE Canada Sector Exclusion	-249	-38	-91.09
Canada Ex Fossil Fuels Sector Bond Index	1377	308	1765
TRBC	0	0	0
Sustainalytics Exclusion	-138	-50	-76.03

¹² Sustainalytics data is used in the FTSE Canada Universe Ex Fossil Fuel Bond Index Series to verify bond issuers' product involvement. See details in Appendix C: Fossil Fuel Exclusions Description of the <u>FTSE Canada Ex Fossil Fuels Bond Index Series Methodology</u>.

	Number of bonds	Number of issuers	Total market value (\$bn)
Canada Ex Fossil Fuels Enhanced Bond Index	1239	258	1689

Data source: FTSE Russell, cut-off date is 31 May 2022.

This layered approach takes a conservative view to identify and exclude bond issuers in fossil fuelsrelated activities across the chain through direct involvement and company ownership, benefiting the overall design.

Opportunities: reinvesting in Canadian green bonds

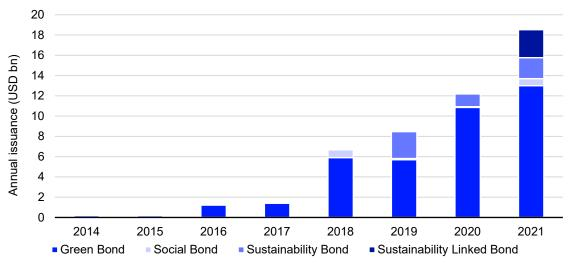
Paralleling the decisions on calibrating their exposure to fossil fuels, investors can seek out opportunities in areas related to green growth and broader sustainability topics. Canada's net-zero transition presents opportunities in green economy investment, and Canada's green revenue-weighted investable market cap of listed companies already ranks seventh globally¹³. For fixed income investors, some of these investment opportunities are accessible through Canada's overall impact bonds (green, social and sustainability bonds) market.

In particular, the fast-growing green bond market presents opportunities for investors to deploy the freedup capital following the fossil fuel exclusion decisions, and to support Canada's transition to net zero. Approaches to accessing the Canadian green bond market include the special treatment of green bonds in various indices and/or the track of a dedicated Canada green bond index.

Overview of Canada's impact bond market

Since the first green bond issuance in 2014, 48 Canadian issuers have tapped the market with a total of 97 impact bonds – themed in green, social, sustainability or sustainability-linked as of the end of 2021. The cumulative Canadian impact bonds issuance stood at USD 45.3 billion by the end of 2021, placing Canada in the 14th place in the global ranking. Green bonds account for 84% of the overall with USD 38.4 billion cumulative issuance.

Exhibit 6. The evolution of Canadian impact bonds



Source: LSEG Data & Analytics, cut-off date is December 31, 2021.

¹³ Investing in the green economy | FTSE Russell.

Sovereign green bond issuance could drive further growth in the Canadian green bond market

In March 2022, Canada issued its inaugural sovereign green bond. The CAD 5 billion issuance let Canada join France, Germany, Italy and the UK to become the fifth sovereign green bond issuer among the G7.

The issuance intends to finance a comprehensive range of projects in nine categories defined by the International Capital Market Association's (ICMA) Green Bond Principles (GBP). The project selection criteria followed some of the most stringent practices in the market. For example, under the Renewable Energy category, large scale hydropower projects must meet a minimum 5W/m2 power density threshold, or a maximum of 100g CO2e/kWh lifecycle emission if operational prior to 2020. Geothermal projects will also be limited to those with direct emissions below 100gCO2e/kWh. The proposed proceeds use in other power generation projects such as offshore wind, tidal, and wave energy also align with Ganada's transition plan aimed at reducing reliance on fossil fuels.

Canada's sovereign green bond saw robust demand from environmentally and socially responsible investors, who represented a majority of buyers (72%), as well as from international investors, who made up over 45% of the investor base. The final order book of over CAD 11 billion set a record high for a Canadian dollar green bond offering¹⁴. As seen in other countries, sovereign green bonds can provide benchmark pricing and stimulate liquidity. We expect to see Canada's sovereign issuance will have a demonstration effect for local issuers and drive further growth in the green bond market.

Tapping green opportunities through Canadian green bonds

The cornerstone of a green bond is the dedicated use of proceeds for eligible green projects, and issuers are required by various international or regional market guidelines to disclose clear climate and/or environmental benefits of these projects. This provides additional transparency for investors to identify and assess green bonds that could help them achieve impacts in certain areas.

Canadian green bonds have shown diversified proceeds allocation ¹⁵, with the presence of nine categories aligning with ICMA Green Bond Principles. Renewable energy is the largest sector (27%), followed by green building (22%) and clean transportation (15%).

It is worth noting that the proportion of climate change adaptation and resilience-related proceeds allocation of Canadian green bonds is higher than the global average. In addition to the dedicated finance in water resilience, natural resources, land use, and biodiversity conservation projects, Canadian issuers also have a strong focus on buildings resilience. Examples of such include the redesigning, retrofitting and upgrading of buildings and infrastructure to mitigate the negative impact of climate change and build resilience for extreme weather events. This echoes the recommendation in the Recommendations delivered by the Expert Panel on Sustainable Finance¹⁶ that green fixed income instrument can be used to upscale the financing required to implement essential plans for resilient infrastructure and building retrofits.

Through the investment in eligible Canadian green bonds that follow the stringent guidelines and taxonomies, investors can facilitate longer-term impacts on the transition to a resilient and sustainable future.

¹⁴ Canada issues inaugural green bond - Canada.ca.

¹⁵ Note on methodology: since not every issuer discloses the specific amount or percentage of proceeds allocation, the approximate amount in

each category is therefore calculated by dividing the par value by the number of categories disclosed

¹⁶ Government of Canada, Final Report of the Expert Panel on Sustainable Finance

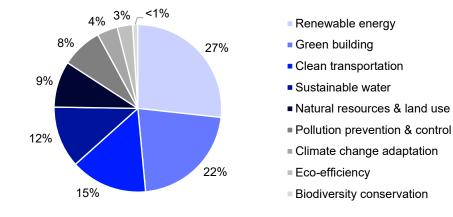


Exhibit 7. The use of proceeds of Canadian green bonds

Source: LSEG Data & Analytics, cut-off date is December 31, 2021.

FTSE Canada Green Impact Bond Index Series

The FTSE Canada Green Impact Bond Index Series provides a solution for investors to get access to Canada's overall green bond market. It has been designed to represent the performance of investmentgrade, high-yield and Maple (CAD-denominated) green debt issued by Canadian governments, government agencies, and corporations. The index includes green bonds, whose use of proceeds are specifically earmarked for projects that have climate and/or environmental benefit and are in line with the Climate Bonds Standards or Climate Bonds Taxonomy. By leveraging the Climate Bonds Initiative's green bond screening, which represents one of the most stringent requirements on the market, the FTSE Canada Green Impact Bond Index Series helps investors identify eligible green bonds and align their portfolios towards improved climate and environmental outcomes.

ABOUT FTSE RUSSELL

FTSE Russell is a leading global provider of index and benchmark solutions, spanning diverse asset classes and investment objectives. As a trusted investment partner we help investors make better-informed investment decisions, manage risk, and seize opportunities.

Market participants look to us for our expertise in developing and managing global index solutions across asset classes. Asset owners, asset managers, ETF providers and investment banks choose FTSE Russell solutions to benchmark their investment performance and create investment funds, ETFs, structured products, and index-based derivatives. Our clients use our solutions for asset allocation, investment strategy analysis and risk management, and value us for our robust governance process and operational integrity.

For over 35 years we have been at the forefront of driving change for the investor, always innovating to shape the next generation of benchmarks and investment solutions that open up new opportunities for the global investment community.

CONTACT US

To learn more, visit lseg.com/ftse-russell; email info@ftserussell.com; or call your regional Client Service team office:

EMEA +44 (0) 20 7866 1810 North America +1 877 503 6437 Asia-Pacific Hong Kong +852 2164 3333 Tokyo +81 3 6441 1430 Sydney +61 (0) 2 7228 5659

Disclaimer

© 2023 London Stock Exchange Group plc and its applicable group undertakings (the "LSE Group"). The LSE Group includes (1) FTSE International Limited ("FTSE"), (2) Frank Russell Company ("Russell"), (3) FTSE Global Debt Capital Markets Inc. and FTSE Global Debt Capital Markets Limited (together, "FTSE Canada"), (4) FTSE Fixed Income Europe Limited ("FTSE FI Europe"), (5) FTSE Fixed Income LLC ("FTSE FI"), (6) The Yield Book Inc ("YB") and (7) Beyond Ratings S.A.S. ("BR"). All rights reserved.

FTSE Russell® is a trading name of FTSE, Russell, FTSE Canada, FTSE FI, FTSE FI Europe, YB and BR. "FTSE®", "Russell®", "FTSE Russell®", "FTSE4Good®", "ICB®", "The Yield Book®", "Beyond Ratings®" and all other trademarks and service marks used herein (whether registered or unregistered) are trademarks and/or service marks owned or licensed by the applicable member of the LSE Group or their respective licensors and are owned, or used under licence, by FTSE, Russell, FTSE Canada, FTSE FI, FTSE FI Europe, YB or BR. FTSE International Limited is authorized and regulated by the Financial Conduct Authority as a benchmark administrator.

All information is provided for information purposes only. All information and data contained in this publication is obtained by the LSE Group, from sources believed by it to be accurate and reliable. Because of the possibility of human and mechanical error as well as other factors, however, such information and data is provided "as is" without warranty of any kind. No member of the LSE Group nor their respective directors, officers, employees, partners or licensors make any claim, prediction, warranty or representation whatsoever, expressly, or impliedly, either as to the accuracy, timeliness, completeness, merchantability of any information or of results to be obtained from the use of FTSE Russell products, including but not limited to indexes, data and analytics, or the fitness or suitability of the FTSE Russell products for any particular purpose to which they might be put. Any representation of historical data accessible through FTSE Russell products is provided for information purposes only and is not a reliable indicator of future performance.

No responsibility or liability can be accepted by any member of the LSE Group nor their respective directors, officers, employees, partners or licensors for (a) any loss or damage in whole or in part caused by, resulting from, or relating to any error (negligent or otherwise) or other circumstance involved in procuring, collecting, compiling, interpreting, analyzing, editing, transcribing, transmitting, communicating, or delivering any such information or data or from use of this document or links to this document or (b) any direct, indirect, special, consequential or incidental damages whatsoever, even if any member of the LSE Group is advised in advance of the possibility of such damages, resulting from the use of, or inability to use, such information.

No member of the LSE Group nor their respective directors, officers, employees, partners or licensors provide investment advice and nothing in this document should be taken as constituting financial or investment advice. No member of the LSE Group nor their respective directors, officers, employees, partners or licensors make any representation regarding the advisability of investing in any asset or whether such investment creates any legal or compliance risks for the investor. A decision to invest in any such asset should not be made in reliance on any information herein. Indexes cannot be invested in directly. Inclusion of an asset in an index is not a recommendation to buy, sell or hold that asset nor confirmation that any particular investor may lawfully buy, sell or hold the asset or an index containing the asset. The general information contained in this publication should not be acted upon without obtaining specific legal, tax, and investment advice from a licensed professional.

The information contained in this report should not be considered "research" as defined in recital 28 of the Commission Delegated Directive (EU) 2017/593 of 7 April 2016 supplementing Directive 2014/65/EU of the European Parliament and of the Council ("MiFID II") and is provided for no fee.

Past performance is no guarantee of future results. Charts and graphs are provided for illustrative purposes only. Index returns shown may not represent the results of the actual trading of investable assets. Certain returns shown may reflect back-tested performance. All performance presented prior to the index inception date is back-tested performance. Back-tested performance is not actual performance, but is hypothetical. The back-test calculations are based on the same methodology that was in effect when the index was officially launched. However, back-tested data may reflect the application of the index methodology with the benefit of hindsight, and the historic calculations of an index may change from month to month based on revisions to the underlying economic data used in the calculation of the index.

This document may contain forward-looking assessments. These are based upon a number of assumptions concerning future conditions that ultimately may prove to be inaccurate. Such forward-looking assessments are subject to risks and uncertainties and may be affected by various factors that may cause actual results to differ materially. No member of the LSE Group nor their licensors assume any duty to and do not undertake to update forward-looking assessments.

No part of this information may be reproduced, stored in a retrieval system or transmitted in any form or by any means, electronic, mechanical, photocopying, recording or otherwise, without prior written permission of the applicable member of the LSE Group. Use and distribution of the LSE Group data requires a licence from FTSE, Russell, FTSE Canada, FTSE FI, FTSE FI Europe, YB, BR and/or their respective licensors.

