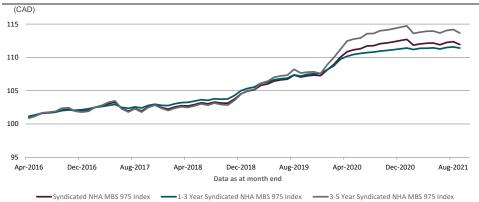


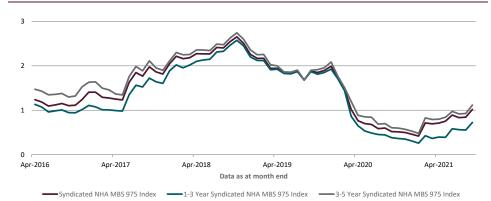
FTSE Canada Syndicated NHA MBS 975 Index

The FTSE Canada Syndicated NHA MBS 975 Index measures the performance of the syndicated fixed-rate 975 Pool of the Canadian National Housing Act Mortgage-Backed Securities (NHA MBS) market, with payments of principals and interests guaranteed by CMHC, denominated in Canadian dollars.

5-Year Performance - Total Return Unit Value



Average Yield to Maturity



Performance - Total Return

	Retum %							
3 Months	Year To Date							
0.02	-0.53	-0.13	2.76	1.85				
0.12	0.11	0.41	2.41	1.78				
-0.01	-0.76	-0.31	3.37	2.11				
	0.02	0.02 -0.53 0.12 0.11	0.02 -0.53 -0.13 0.12 0.11 0.41	0.02 -0.53 -0.13 2.76 0.12 0.11 0.41 2.41				

^{*} Returns are annualised

Data as at: September 29, 2021

FEATURES

Objective

FTSE Canada Syndicated NHA MBS 975 Index is a comprehensive, transparent, rule-based index designed to measure the performance of fixed-rate, AAA-rated 975 Pool of NHA MBS that are issued by a syndicate of dealers, denominated in Canadian dollars . The Syndicated NHA MBS 975 Index has 10+ years of history available.

- CAD denominated NHA MBS 975
 Pool, with payments of principals
 and interests guaranteed by CMHC
- Issued by a syndicate of 3 or more dealers, with at least 8 institutional buyers at issuance
- Minimum issuance size of CAD \$200MM
- Minimum amount outstanding of CAD \$100MM
- · Fixed-rate coupons
- Minimum time to maturity of one year
- Minimum Investment Grade credit rating, NHA MBS carries the rating of the guarantor, CMHC

Rebalancing

Daily

Amount Outstanding adjusts on 5th Business Day of each month

Weighting

Market Capitalization (adjusted according to RPB factors)

Settlement

T0

Currency

CAD

Pricing

Multi Dealer Pricing Methodology which can be viewed at tserussell.com

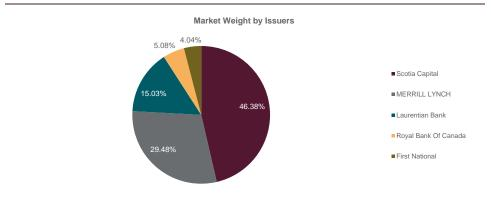
Base Value

100 at December 31, 2009

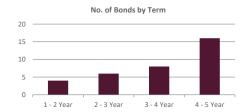
Index Calculation

Daily

FTSE Canada Syndicated NHA MBS 975 Index - Index Breakdown







Index Characteristics - FTSE Canada Syndicated NHA MBS 975 Index

	Average YTM	Mod Duration	Effective Term	Coupon	#Issues	Mcap (CADm)
Syndicated NHA MBS 975 Index	1.02	2.83	3.65	1.24	34	18,861
1-3 Year Syndicated NHA MBS 975 Index	0.73	1.91	2.38	1.96	10	4,749
3-5 Year Syndicated NHA MBS 975 Index	1.12	3.15	4.08	1.00	24	14,112

© 2021 London Stock Exchange Group plc and its applicable group undertakings (the "LSE Group"). The LSE Group includes (1) FTSE International Limited ("FTSE"), (2) Frank Russell Company ("Russell"), (3) FTSE Global Debt Capital Markets Inc. and FTSE Global Debt Capital Markets Limited (together, "FTSE Canada"), (4) MTSNext Limited ("MTSNext"), (5) Mergent, Inc. ("Mergent"), (6) FTSE Fixed Income LLC ("FTSE FI") and (7) The Yield Book Inc ("YB"), and (8) Beyond Ratings S.A.S. ("BR"). All rights reserved.

FTSE Russell® is a trading name of FTSE, Russell, FTSE Canada, MTSNext, Mergent, FTSE FI, YB, and BR. "FTSE®", "Russell®", "FTSE Russell®", "MTS®", "FTSE4Good®", "ICB®", "Mergent®", "The Yield Book®", "Beyond Ratings®" and all other trademarks and service marks used herein (whether registered or unregistered) are trademarks and/or service marks owned or licensed by the applicable member of the LSE Group or their respective licensors and are owned, or used under licence, by FTSE, Russell, MTSNext, FTSE Canada, Mergent, FTSE FI, YB, or BR. FTSE International Limited is authorised and regulated by the Financial Conduct Authority as a benchmark administrator.

All information is provided for information purposes only. Every effort is made to ensure that all information given in this document is accurate, but no responsibility or liability can be accepted by any member of the LSE Group nor their respective directors, officers, employees, partners or licensors for any errors or for any loss from use of this publication or any of the information or data contained herein.

No member of the LSE Group nor their respective directors, officers, employees, partners or licensors make any claim, prediction, warranty or representation whatsoever, expressly or impliedly, either as to the results to be obtained from the use of the FTSE USA or the fitness or suitability of the FTSE USA for any particular purpose to which they might be put.

No member of the LSE Group nor their respective directors, officers, employees, partners or licensors provide investment advice and nothing in this document should be taken as constituting financial or investment advice. No member of the LSE Group nor their respective directors, officers, employees, partners or licensors make any representation regarding the advisability of investing in any asset. A decision to invest in any such asset should not be made in reliance on any information herein. Indexes cannot be invested in directly. Inclusion of an asset in an index is not a recommendation to buy, sell or hold that asset. The general information contained in this publication should not be acted upon without obtaining specific legal, tax, and investment advice from a licensed professional.

No part of this information may be reproduced, stored in a retrieval system or transmitted in any form or by any means, electronic, mechanical, photocopying, recording or otherwise, without prior written permission of the applicable member of the LSE Group. Use and distribution of the LSE Group data requires a licence from FTSE, Russell, FTSE Canada, MTSNext, Mergent, FTSE FT, Y8, BR, and/or their respective licensors.

Past performance is no guarantee of future results. Charts and graphs are provided for illustrative purposes only. Index returns shown may not represent the results of the actual trading of investable assets. Certain returns shown may reflect back-tested performance. All performance presented prior to the index inception date is back-tested performance. Back-tested performance is not actual performance, but is hypothetical. The back-test calculations are based on the same methodology that was in effect when the index was officially launched. However, back-tested data may reflect the application of the index methodology with the benefit of hindsight, and the historic calculations of an index may change from month to month based on revisions to the underlying economic data used in the calculation of the index.

INFORMATION

Transparency

Index Rules available at ftserussell.com

IOSCO statement available at ftserussell.com

Customization

Multiple customization options to meet investor objectives and risk profiles are available

Risk Analytics

Published index files contain bond level and index level analytics

Full risk analytics are available via FTSE Bond Analytics

End-of-Day Distribution

FTP Subscription, email, and major data vendors

Vendor Codes

Bloomberg: TBC FTSE ID: 405020

Data definitions available from ftsebond@ftse.com

To learn more, visit www.ftserussell.com; email info@ftse.com or call your local FTSE office:

EMEA

+44 (0) 20 7866 1810

North America

Toronto +1 416 572 7979 New York +1 877 506 6437

Asia Pacific

Hong Kong +852 2164 3333